PXA(e)73xx Arbitrary Current Generator Family





TECHNICAL DATA SHEET

PXI Features

Output currents up to 30 mA or ±20 mA

Up to 200 MS/s with 16 Bit resolution

 Fully isolated design with up to two independent channels

Complex waveform sequencing

 Multiple instrument and channel synchronization possibilities

High configurable trigger engine

On the fly amplitude and offset changing

Two additional marker outputs

 Wide range of sample rates due to programmable internal PLL

High bandwidth

Available with PXI or PXI Express interface

Based on VX Instruments FlexCPeP for easy custom design

cPCI

LAN

VXI

PXIe

GPIB

USB

R\$232 485

external PCIe

Product Information

Flexible Configurable PXI(e) Platform

This family of Arbitrary Function Generators is based on the "Flexible Configurable PXI(e) Platform" (FlexCPeP). This platform allows many variations of customer configured Arbitrary Function Generators.

High speed, high resolution arbitrary waveform generator

The PXA(e)73xx ArbGen family features up to two simultaneously working channels with up to $200\,\text{MS/s}$, $16\,\text{Bit}$ resolution and an output current up to $30\,\text{mA}$ in sink mode (at up to $30\,\text{V}$) or $\pm 20\,\text{mA}$ in combined source/sink mode (at up to $\pm 10\,\text{V}$).

Every channel is equipped with 2 MB memory. The whole amount of 1 million samples can be partitioned into one ore more waveform segments.

Depending on the number of channels and the floating option, the Arbitrary Function Generators are built into a compact 3U PXI(e) device for 1 or 2 slots.

Built-in waveform functions

Predefined waveforms (DC, sine, square, triangle, sawtooth) can be configured via

software driver. Furthermore it is possible to load an user created waveform.

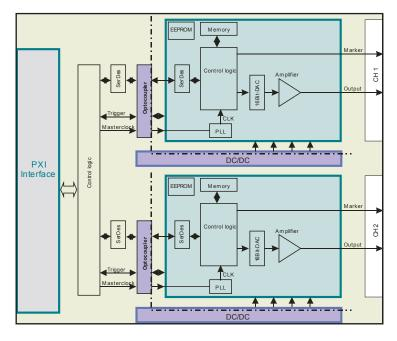
Fully independent channels

Each channel has its own clock-PLL, memory and state machine for START, STOP, TRIGGER, SAMPLING and SEQUENCING. This guarantees the 2 channels to work completely independent. A great amount of trigger capabilities results in multiple sophisticated instrument and channel synchronization possibilities.

Complex waveforms without memory reloading

Arbitrary waveforms can be loaded via data files into the on-board memories for 1 MS waveform data and 512 sequences. The memory can be segmented and sequenced in any desired order.

Furthermore amplitude and offset can be changed on the fly without writing new data into the memories.



Ordering Option	Comment
PXAe732x	100 MS/s, PXI Express interface
PXAe734x	200 MS/s, PXI Express interface
PXA732x	100 MS/s
PXA 734x	200 MS/s
Option TCXO	Temperature compensated crystal oscillator

General	Specification	Comment
Module size	1 slot, 3U 2 slots, 3U	PXA(e)73x1, PXA(e)73x2, PXA(e)73x3 PXA(e)73x4
Module weight	<0.4 kg <0.6 kg	PXA(e)73x1, PXA(e)73x2, PXA(e)73x3 PXA(e)73x4
Front connector type	SMA	
Operating temperature	040°C	
Operating altitude	<2000 m	
Relative humidity	Up to 85% at 35°C	
Storage temperature range	-2570°C	
Electrical safety	According EN61010-1	
Isolation output to PE	60V CAT I, Pollution Degree 2	

Waveform	Specification	Comment
Output current resolution	16Bit	
Output current ranges Bipolar source/sink Unipolar sink	±20 mA 0 30 mA	At up to ±10 V At up to 30 V
AC Bandwidth ¹ Bipolar source/sink Unipolar sink	3 MHz (3 dB) 500 kHz (3 dB)	$R_{load} = 5 \Omega$ $R_{load} = 5 \Omega$
Slewrate Bipolar source/sink Unipolar sink	>250 mA/µs >50 mA/µs	For all ranges; R = 10Ω
DC Accuracy DC-Offset DC-Gain	<0.25% of full scale <0.25% of value	For all ranges; R = 50Ω
AC Accuracy f <1 kHz f <10 kHz f <30 kHz	<0.5% of full scale <1.0% of full scale <2.0% of full scale	Sine wave; R = 50Ω
Waveform memory	2 MB, 1 MS	

Time Base	Specification	Comment
Accuracy	50 ppm, 1 ppm with option TCXO	In operating temperature range
Aging per year	5 ppm, 1 ppm with option TCXO	
Sampling frequency	0.10 S/s 100 MS/s 0.10 S/s 200 MS/s	PXA(e)732x PXA(e)734x
Output frequency resolution	100 ppm	Of programmed value (frequency)

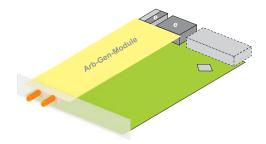
 $^{^{\}scriptscriptstyle 1}$ $\,$ At 50% amplitude of chosen range.

Notes: All product data are specified for an ambient temperature of 23°C \pm 5°C (after 1 hour warm-up time). Product specification and description in this document are subject to change without notice.

Trigger System	Specification	Comment
Input from Internal function module	One function module can trigger the other channel	E.g. trigger on marker-bit
Software PXI trigger	Via software command Trigger 0 7 and star trigger	From the PXI backplane
Output to Internal function module PXI trigger	Output to the other channel Output of each channel trigger source to the trigger lines of the PXI backplane	E. g. marker-bit
System delay	Max. 1 sample clock + 120 ns	Trigger to waveform output

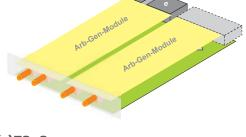
Marker Output	Specification	Comment
Output voltage	TTL	TTL output via SMA front connector
Output current (low state)	25 mA	
Output current (high state)	25 mA	

PXI Capabilities	Specification	Comment
PXI 10 MHz usage	On request	Then time base accuracy depends on PXI rack
PXI trigger usage	Supported	PXI trigger 07; input and output
PXI star trigger usage	Supported	Input only



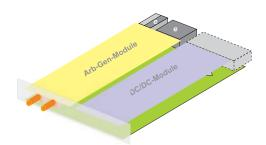
PXA(e)73x1

1 channel non-isolated ArbGen in 1 slot



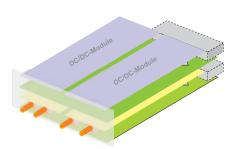
PXA(e)73x2

2 channel non-isolated ArbGen in 1 slot



PXA(e)73x3

1 channel isolated ArbGen in 1 slot



PXA(e)73x4

2 channel isolated ArbGen in 2 slot

VXInstruments GmbH Phone: +49 871 93 15 55-0 E-Mail: sales@vxinstruments.com